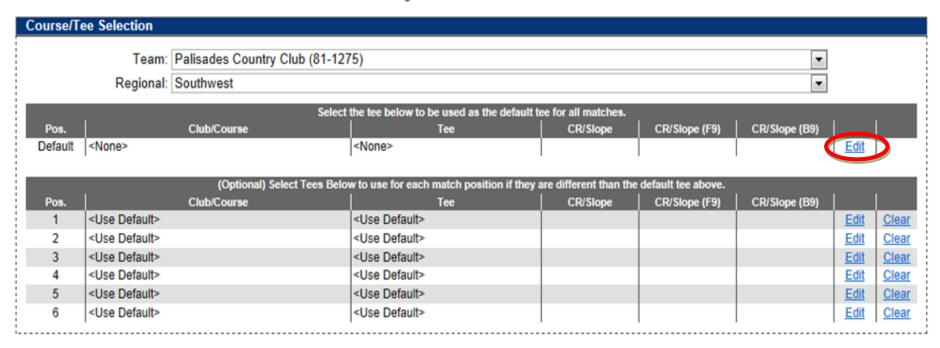
HOW TO SELECT YOUR TEES



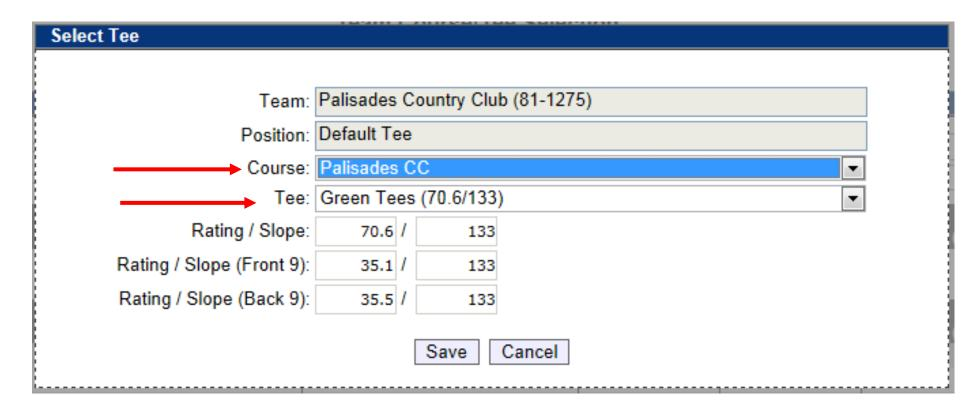
1. Under the **Teams** tab, select **Set Team Home Tees**

Team Course/Tee Selection

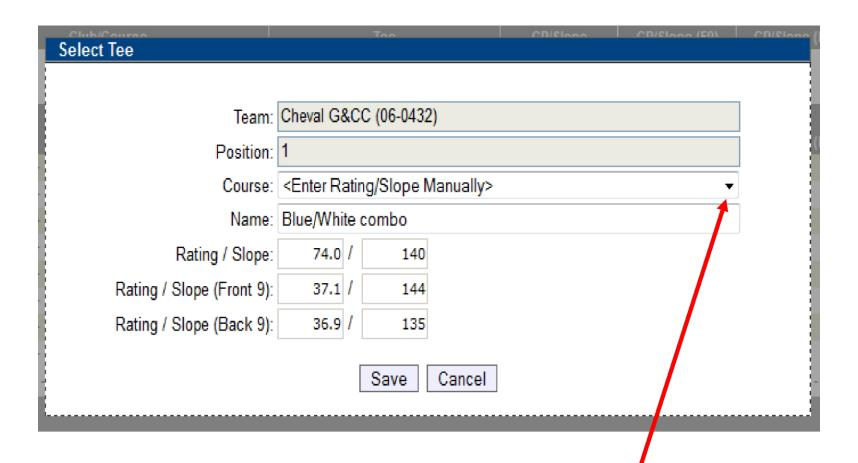
Select the Regional and Team below to select tees.



2. To set default tee for all matches, click Edit under the header "Select the tee below to be used as the default tee for all matches".



3. Select the Course name and then select the tee to be played for all matches. Click save once correct tee is selected. As per interclub rules, each player will play from this tee in all matches.



- 4. If you are using a combination tee that is not listed, you can manually enter the course rating and slope to better reflect the appropriate tee.
- 5. When you are finished, "Use default tee" should be selected for each position. Any tees that are not set will be set to the default tee.